## **FLORIDA MIDDLE MARKET INDICATOR**

Q 2015

## **FLORIDA GROWTH**



Revenue Growth vs. National

5.8%

FLORIDA MIDDLE MARKET GROWTH **OVER THE PAST 12 MONTHS** 

6.1%

Past 12 Months **National** 

FLORIDA MIDDLE MARKET GROWTH **OVER THE NEXT 12** MONTHS

3.7%

**Next 12 Months National** 

**Employment Growth** 

FLORIDA MIDDLE MARKET GROWTH OVER THE PAST 12 MONTHS

3.6%

Past 12 Months National

FLORIDA MIDDLE MARKET GROWTH **OVER THE NEXT 12** MONTHS

2.7%

Next 12 Months **National** 

Florida companies more confident Preparing for growth through in the economy capital investment



**GLOBAL ECONOMY** 54%

NATIONAL ECONOMY

LOCAL ECONOMY

**74**%

Middle market companies in Florida are sending a strong message that they are poised to invest.



WILLIAM VS. NATIONAL MIDDLE MARKET

47%

67%

76%

FOR MORE INFORMATION VISIT MIDDLEMARKETCENTER.ORG



THE OHIO STATE UNIVERSITY FISHER COLLEGE OF BUSINESS

In Collaboration With



### MEET FLORIDA'S MIGHTY MIDDLE MARKET

### Florida's Middle Market Defined

**ANNUAL REVENUE** 

\$10MM—\$1B

5







**NEARLY** 

7,000

**BUSINESSES** 



**MORE THAN** 

\$277B

IN ANNUAL REVENUE



**REPRESENTS** 

0.4%

OF ALL FLORIDA COMPANIES



**GENERATES** 

25%

OF ALL FLORIDA
BUSINESS REVENUE



**EMPLOYS** 

21%

OF THE FLORIDA WORKFORCE



### **Diverse**



construction 11.6%



HEALTHCARE 9.6%



RETAIL TRADE
12.4%



FINANCE & INSURANCE

6.1%



PROFESSIONAL SERVICES 7.8%



MANUFACTURING 11.3%



WHOLESALE TRADE

14.4%



AGRICULTURE 0.8%



TRANSPORTATION & WAREHOUSING 3.3%

3.370

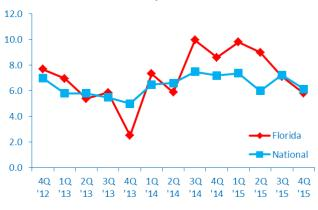
SOURCE: 2014 D&B DATA

**FLORIDA MIDDLE MARKET INDICATOR** 

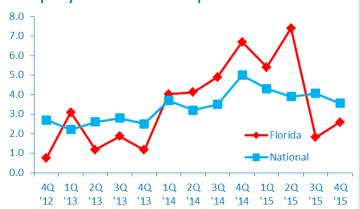
**40** 2015

# FLORIDA GROWTH **VS. NATIONAL**

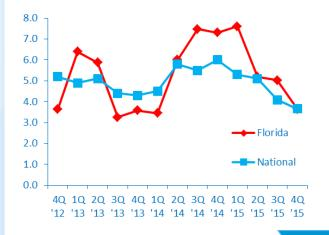
### Revenue Growth past 12 months



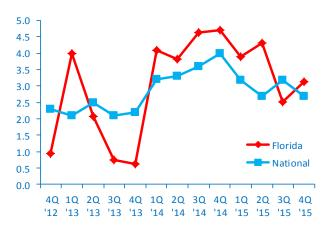
#### **Employment Growth past 12 months**



#### Revenue Growth next 12 months



### **Employment Growth next 12 months**



FOR MORE INFORMATION VISIT MIDDLEMARKETCENTER.ORG



In Collaboration With



